

### **STATEMENT OF PROGRESS** APPENDIX 1 - POPULATION INDICATOR TIME SERIES MARCH 2017-NOVEMBER 2021

#### CONNECTED A COMMUNITY PLAN

for Armagh City Banbridge & Craigavon Borough

# CONTENTS

CONNECTED	01
CONFIDENT COMMUNITY	04
HEALTHY COMMUNITY	05
WELCOMING COMMUNITY	07
ENTERPRISING ECONOMY	09
SKILLED ECONOMY	11
TOURISM ECONOMY	12
CREATIVE PLACE	13
ENHANCED PLACE	14
REVITALISED PLACE	15

### CONNECTED

Connected is the first community plan for Armagh City, Banbridge and Craigavon Borough. Its purpose is to improve the wellbeing of the Borough and the lives of everyone who lives here through public services working together, and with communities, business and residents. It sets out the vison and the nine long-term outcomes for the borough.



#### **CROSS CUTTING THEMES**

Throughout the development of the community plan, there were three things that were so important that they could not sit on their own and these are the cross-cutting themes of the plan:

#### CONNECTIVITY

We believe connectivity is integral to improving quality of life. Through our plan we will work to transform and connect all areas of our borough physically, digitally and socially through shared collaborative approaches.

#### EQUALITY

We are committed to promoting equality, good relations, and inclusion and believe them to be central to improving quality of life for everyone. A peaceful and inclusive society is vital to ensuring that we have a welcoming, confident and safe community.

#### **SUSTAINABILITY**

We will work to improve everyone's quality of life economically, environmentally and socially, without compromising our future generations' ability to develop, grow and flourish. We will screen our plan to ensure our outcomes and actions are sustainable

Everyone has opportunities to engage in community life and shape decisions - we have a strong sense of community belonging and take pride in our area.

100%

90%

80%

70%

60%

50%

40%

ABC

90%

Baseline 2013-15

NI

86%

#### THE BASELINE AND WHERE WE ARE NOW - CONFIDENT COMMUNITY

Where we are now 2018-20

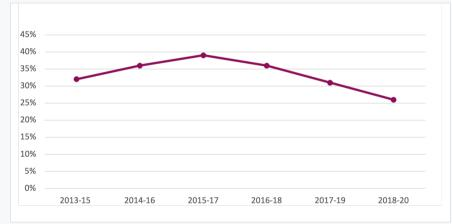
NI

22%

ABC

26%

Percentage of people who feel they have an influence when it comes to any of the local decisions made in their neighbourhood



Where we are 2016-18

NI

25%

20% 10% 0% 2013-15 2014-16				
0%				
2013-15 2014-16				
2010 10 2011 10	2015-17	2016-18	2017-19	2018-20

Where we are 2016-18

NI

88%

ABC

90%

Where we are now 2018-20

NI

86%

ABC

91%

Percentage of people who feel a sense of belonging to their neighbourhood

Baseline 2013-15

NI

29%

ABC

32%

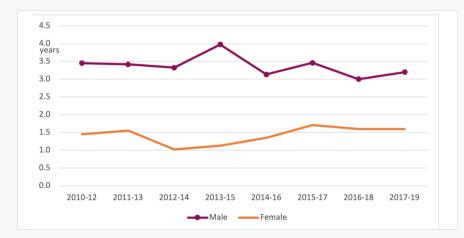
4 🕮 armaghbanbridgecraigavon.gov.uk 🚯 /armaghbanbridgecraigavon 🛇 /abcb\_council

ABC

36%

People are making positive lifestyle choices. They are more resilient and better equipped to cope with life's challenges.

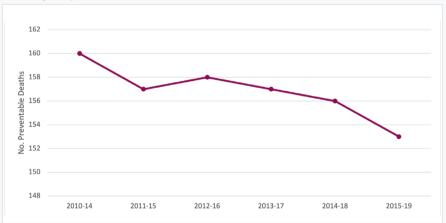
#### THE BASELINE AND WHERE WE ARE NOW - HEALTHY COMMUNITY



Gap in life expectancy between most deprived areas and the borough overall

Baseline 2012-14		Where we are	2015-17	Where we are now 2017-19	
ABC	BC NI		NI	ABC	NI
Male 3.3 yrs	Male 4.2 yrs	Male 3.5 yrs	Male 4.3 yrs	Male 3.2 yrs	Male 4.1 yrs
Female 1.0 yrs	Female 2.6 yrs	Female 1.7 yrs	Female 2.7 yrs	Female 1.6 yrs	Female 2.9 yrs

Number of preventable deaths per 100,000 population (age standardised preventable mortality rate)



Baseline 2016		Where we are	2018	Where we are now 2020		
ABC	NI	ABC	NI	ABC	NI	
198	211	192	207	153	208	

Source: NI Health and Social Care Inequalities Monitoring System, Department of Health

#### THE BASELINE AND WHERE WE ARE NOW - HEALTHY COMMUNITY

Percentage of people who participate in sport or physical activity on at least one day a week



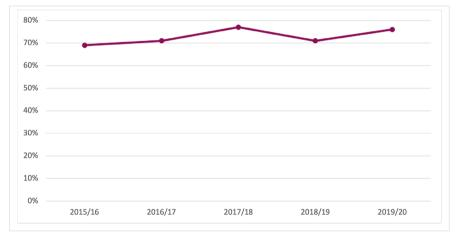
Baseline 2012/13-2014/15		Where we are 2015/16	2013/14-	Where we are now		
ABC	NI	ABC	NI	ABC	NI	
45%	48%	47%	48%	47%	48%	

Source: Continuous Household Survey, Department for Communities

#### Our borough is a safe, respectful and peaceful environment.

#### THE BASELINE AND WHERE WE ARE NOW - WELCOMING COMMUNITY

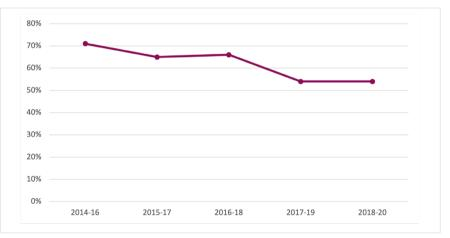
Percentage of people reporting that fear of crime has a minimal impact on their quality of life



Baseline 2015/16		Where we are	2017/18	Where we are now 2019/20		
ABC	NI	ABC	NI	ABC	NI	
69%	73%	77%	74%	76%	71%	

Source: Northern Ireland Safe Community Survey (previously known as the Northern Ireland Crime Survey), Department of Justice

Percentage of people who see town centres as safe and welcoming places for people of all walks of life

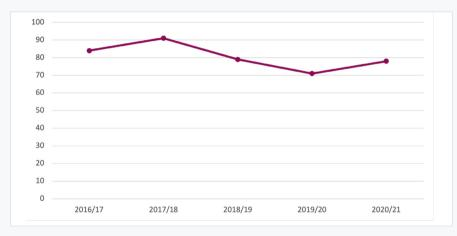


Baseline 2014-16		Where we are	2016-18	Where we are now 2018-20	
ABC	NI	ABC	NI	ABC	NI
71%	58%	66%	64%	54%	61%

Source: Northern Ireland Life and Times Survey (ARK)

#### **THE BASELINE AND WHERE WE ARE NOW - WELCOMING COMMUNITY**

Number of accidental dwelling fires

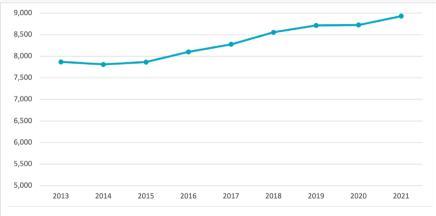


Baseline 2016		Where we are	2018	Where we are now 2020	
ABC	NI	ABC	NI	ABC	NI
88	843	78	845		

Source: Northern Ireland Fire and Rescue Service

#### Our borough is a centre of excellence for entrepreneurship, innovation and investment.

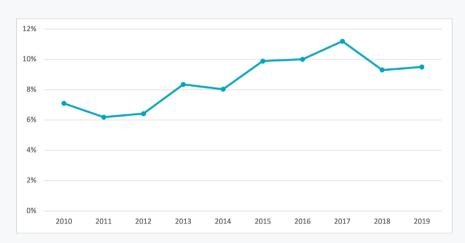
#### **THE BASELINE AND WHERE WE ARE NOW - ENTERPRISING ECONOMY**



Number	of \	/ΔΤ	and/or	ΡΔVF	heretsiner	businesses
NUTINET	υi		anu/ 01	TAIL	ICHISICICU	มนอแบ่ธออิธอ

Baseline 2016		Where we are	2019	Where we are now 2021			
ABC	NI	ABC	NI	ABC	NI		
8,105	12% of NI	8,715	12% of NI	8,930	12% of NI		

Business birth rates



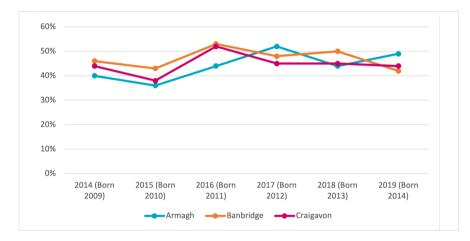
Baseline 2014		Where we are	2017	Where we are now 2019		
ABC	NI	ABC	NI	ABC	NI	
8%	9%	11%	11%	10%	10%	

Source: Inter-Departmental Business Register, NISRA

Source: Inter-Departmental Business Register, ONS and NISRA. Please note figures for 2014 are an aggregation of the 3 former council areas.

#### **THE BASELINE AND WHERE WE ARE NOW - ENTERPRISING ECONOMY**

Survival rates of newly born businesses



Baseline 2015		Where we are 2017		Where we are now 2019	
ABC	NI	ABC	NI	ABC	NI
Armagh 36%,	40%	Armagh 52%,	45%	Armagh 49%,	45%
Banbridge 43%,		Banbridge 48%,		Banbridge 42%,	
Craigavon 38%		Craigavon 45%		Craigavon 44%	

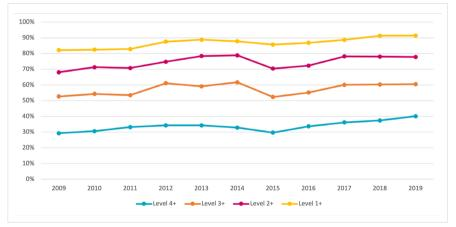
Source: Inter-Departmental Business Register, ONS. Please note figures are based on former council areas.

10 🖷 armaghbanbridgecraigavon.gov.uk 🚯 /armaghbanbridgecraigavon 오 /abcb\_council

#### People are better equipped to take full advantage of the opportunities provided by our dynamic economy.

#### **THE BASELINE AND WHERE WE ARE NOW - SKILLED ECONOMY**

Percentage of the workforce in employment qualified to level 1 and above, level 2 and above, level 3 and above, and level 4 and above



Baseline 2015		Where we are	2018	Where we are now 2019	
ABC	NI	ABC	NI	ABC	NI
Level 1+ 86%,	Level 1+ 89%,	Level 1+ 91%,	Level 1+ 90%,	Level 1+ 91%,	Level 1+ 90%,
Level 2+ 70%,	Level 2+ 75%,	Level 2+ 78%,	Level 2+ 79%,	Level 2+ 78%,	Level 2+ 79%,
Level 3+ 53%,	Level 3+ 59%,	Level 3+ 60%,	Level 3+ 64%,	Level 3+ 61%,	Level 3+ 64%,
Level 4+ 30%	Level 4+ 37%	Level 4+ 37%	Level 4+ 42%	Level 4+ 40%	Level 4+ 42%

Source: Labour Force Survey, NISRA. Please note 2018 figures are based on updated population grossing factors. 2015 figures have not been updated and are based on different population grossing factors.

80% 70% 60% 50% 400/ 30% 20% 10% 0% 2009 2010 2011 2012 2013 2014 2015 2016 2017 2018 2019

Baseline 2012	2/13-2014/15	Where we are 2013/14- 2015/16Where we are no		now 2019	
ABC	NI	ABC	NI	ABC	NI
69%	68%	74%	70%	72%	72%

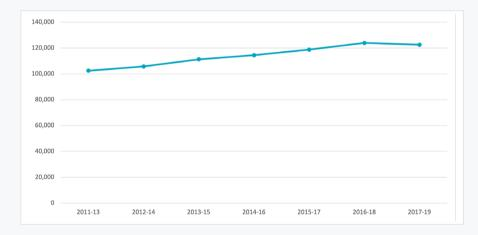
Source: Labour Force Survey, NISRA

Employment rate (age 16-64)

Our borough is the destination of choice for international visitors.

#### **THE BASELINE AND WHERE WE ARE NOW - TOURISM ECONOMY**

Number of overnight trips made by visitors from outside Northern Ireland



Baseline 2013-15		Where we are	2016-18	Where we are now 2017-19	
ABC	NI	ABC	NI	ABC	NI
111,300	5% of NI	124,000	4% of NI	122,600	4% of NI

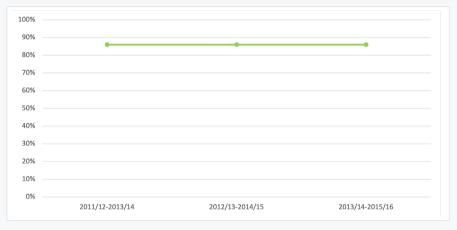
Source: Inter-Departmental Business Register, ONS. Please note figures are based on former council areas.

### PLACE

Our borough is an inspirational and creative place offering quality, inclusive arts and cultural experiences.

#### THE BASELINE AND WHERE WE ARE NOW - CREATIVE PLACE

Percentage of people (aged 16+) engaging with arts/cultural activities in the past year



Baseline 2012/13-2014/15 Where we are 2013/14- 2015/16		2013/14-	Where we are	now	
ABC	NI	ABC	NI	ABC	NI
86%	87%	86%	86%		

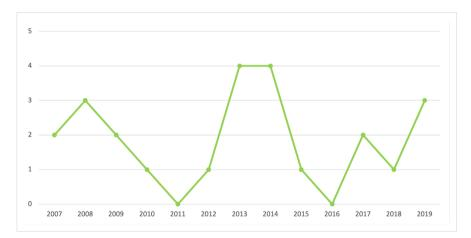
Source: Continuous Household Survey, Department for Communities

### PLACE

Our rich and varied built heritage and natural assets are protected, enhanced and expanded for current and future generations to enjoy.

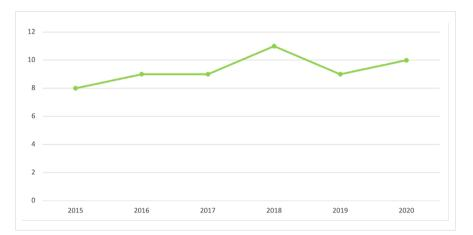
#### **THE BASELINE AND WHERE WE ARE NOW - ENHANCED PLACE**

Number of buildings at risk saved



Baseline 2016		Where we are	2018	Where we are now	
ABC	ABC	ABC	NI	ABC	NI
18	21		86%		

Number of high quality parks/green spaces (those holding Green Flag Award Status)



Baseline 2016	Where we are 2019	Where we are now
ABC	ABC	ABC
9	9	10

Source: Buildings at Risk Register, Department for Communities. Please note baseline has been updated So since publication of the Community Plan.

Source: Keep NI Beautiful

### PLACE

#### Our distinctive and vibrant urban and rural areas are at the heart of community and economic life.

#### THE BASELINE AND WHERE WE ARE NOW - REVITALISED PLACE

30% 25% 20% 15% 10% 5% 0% 30th April 31st 7th May 31st 30th April 31st 30th April 31st Oct 17th May 7th Feb 30th April 2019 2020 2016 October 2017 October 2018 October 2019 2021 2021 2016 2017 2018 -----Armagh ----Banbridge ----Craigavon ----Lurgan ---Portadown

Baseline 2016		Where we are 2019	•	Where we are now 202	1
ABC	NI	ABC	NI	ABC	NI
Armagh 24%,	25%	Armagh 23%,	25%	Armagh 23%,	24%
Banbridge 21%,		Banbridge 20%,		Banbridge 16%,	
Craigavon 6%,		Craigavon 6%,		Craigavon 10%,	
Lurgan 26%,		Lurgan 26%,		Lurgan 23%,	
Portadown 28%		Portadown 26%		Portadown 22%	

700 600 500

2016-21

Baseline 2015-20Where we are 2018-23Where we are now 2020-25ABCABCABC302360646

2017-22

Source: Northern Ireland Housing Executive

2015-20

Level of social housing need

400

300

200

100

0

2014-19

Source: Town Centre Database, Department for Communities

City and town centre vacancy rates

2018-23

2019-24

2020-25

#### COMMUNITY PLANNING TEAM

Civic Building Downshire Road

Banbridge BT32 3JY

+44 (0)28 4066 0644 communityplanning@armaghbanbridgecraigavon.gov.uk

www.armaghbanbridgecraigavon.gov.uk/communityplanning

