# CONNECTED a community plan

for Armagh City Banbridge & Craigavon Borough

## **POPULATION INDICATOR TIME SERIES**

MARCH 2017 - NOVEMBER 2019

## **CONFIDENT COMMUNITY**

Everyone has opportunities to engage in community life and shape decisions - we have a strong sense of community belonging and take pride in our area.

### THE BASELINE AND WHERE WE ARE NOW.

The population indicators used to measure progress towards the Confident Community outcome in the long term include:



Percentage of people who feel they have an influence when it comes to any of the local decisions made in their neighbourhood

Source: Northern Ireland Life and Times Survey (ARK)

**Percentage of people who feel a sense of belonging to their neighbourhood** Source: Northern Ireland Life and Times Survey (ARK)

## **WELCOMING COMMUNITY**

## Our borough is a safe, respectful and peaceful environment.

### fii)

**THE BASELINE AND WHERE WE ARE NOW.** The population indicators used to measure progress towards the Welcoming Community outcome in the long term include:



Percentage of people reporting that fear of crime has a minimal impact on their quality of life Source: Northern Ireland Crime Survey, Department of Justice



Percentage of people who see town centres as safe and welcoming places for people of all walks of life

Source: Northern Ireland Life and Times Survey (ARK)

#### Population Indicator Time Series



Number of accidental dwelling fires Source: Northern Ireland Fire and Rescue Service

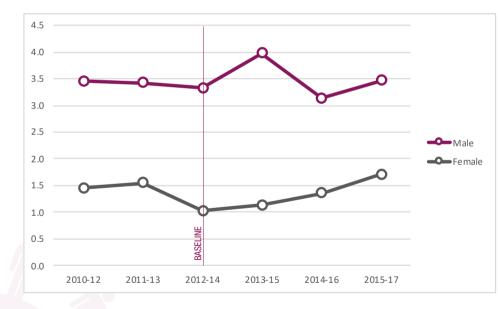
4

## **HEALTHY COMMUNITY**

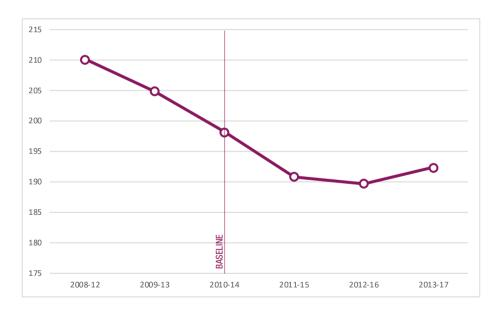
# People are making positive lifestyle choices. They are more resilient and better equipped to cope with life's challenges.

### **THE BASELINE AND WHERE WE ARE NOW.**

The population indicators used to measure progress towards the Healthy Community outcome in the long term include:



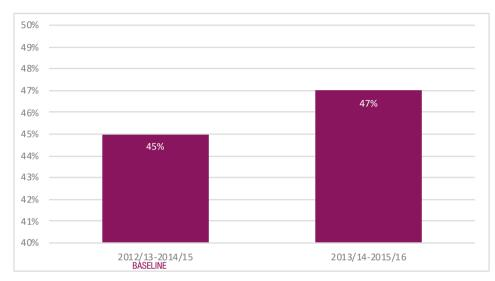
**Gap in life expectancy between most deprived areas and the borough overall** Source: NI Health and Social Care Inequalities Monitoring System, Department of Health



Number of preventable deaths per 100,000 population (age standardised preventable mortality rate) Source: NI Health and Social Care Inequalities Monitoring System, Department of Health

#### Population Indicator Time Series

6



**Percentage of people who participate in sport or physical activity on at least one day a week** Source: Continuous Household Survey, Department for Communities

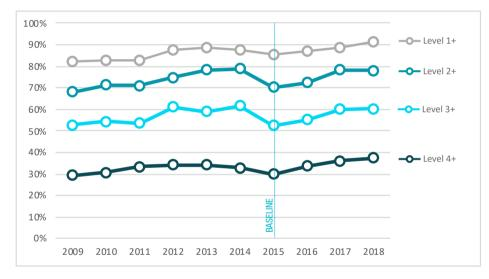
## **SKILLED ECONOMY**

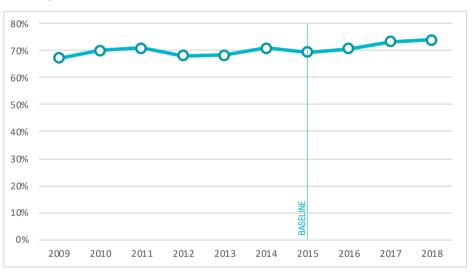
# People are better equipped to take full advantage of the opportunities provided by our dynamic economy.



### THE BASELINE AND WHERE WE ARE NOW

The population indicators used to measure progress towards the Skilled Economy outcome in the long term include:





### Percentage of the workforce in employment qualified to level 1 and above, level 2 and above, level 3 and above, and level 4 and above

#### Source: Labour Force Survey, NISRA

Note: 2018 figures are based on updated population grossing factors. Figures prior to 2018 have not yet been updated and are based on different population grossing factors.

#### Employment rate (age 16-64)

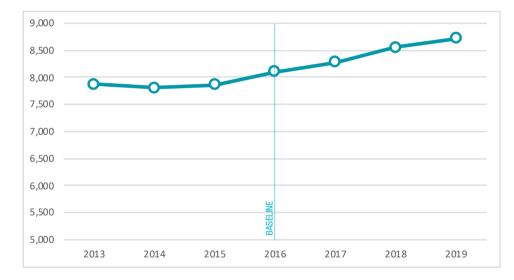
Source: Labour Force Survey, NISRA

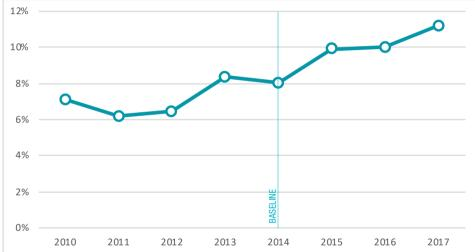
## ENTERPRISING ECONOMY

Our borough is a centre of excellence for entrepreneurship, innovation and investment.

### **THE BASELINE AND WHERE WE ARE NOW.**

The population indicators used to measure progress towards the Enterprising Economy outcome in the long term include:





#### Number of VAT and/or PAYE registered businesses

Source: Inter-Departmental Business Register, NISRA

#### **Business birth rates**

Source: Inter-Departmental Business Register, Office for National Statistics and NISRA Note: Figures for ABC for 2010 to 2014 are an aggregation of the 3 former council areas (Armagh, Banbridge and Craigavon).



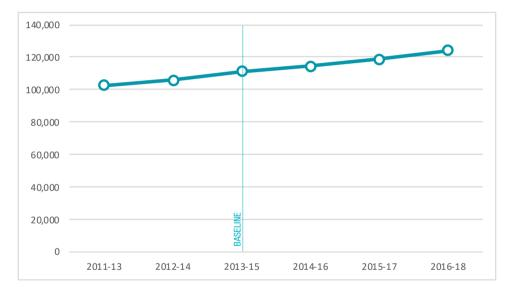
Survival rates of newly born businesses Source: Inter-Departmental Business Register, Office for National Statistics Note: Based on former council areas

## **TOURISM ECONOMY**

## The destination of choice for international visitors.

### **THE BASELINE AND WHERE WE ARE NOW.**

The population indicators used to measure progress towards the Tourism Economy outcome in the long term include:



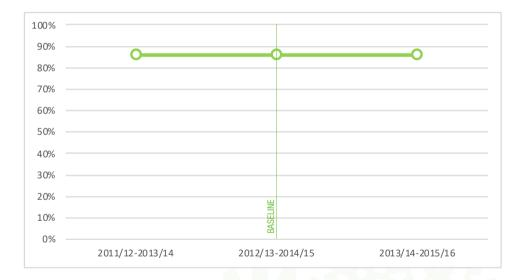
Number of overnight trips made by visitors from outside Northern Ireland Source: Tourism Statistics, NISRA

## **CREATIVE PLACE**

Our borough is an inspirational and creative place offering quality, inclusive arts and cultural experiences



**THE BASELINE AND WHERE WE ARE NOW.** The population indicator used to measure progress towards the Creative Place outcome in the long term include:



Percentage of people (aged 16+) engaging with arts/cultural activities in the past year Source: Continuous Household Survey, Department for Communities



## ENHANCED PLACE

Our rich and varied built heritage and natural assets are protected, enhanced and expanded for current and future generations to enjoy

### **THE BASELINE AND WHERE ARE WE NOW.**

The population indicators used to measure progress towards the Enhanced Place outcome over the long-term include:





Number of buildings at risk saved Source: Buildings at Risk Register, Department for Communities Number of high quality parks/green spaces (those holding Green Flag Award Status) Source: Keep Northern Ireland Beautiful



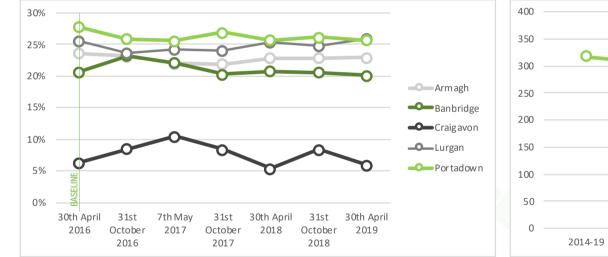
## **REVITALISED PLACE**

# Our distinctive and vibrant urban and rural areas are at the heart of community and economic life



### THE BASELINE AND WHERE ARE WE NOW.

The population indicators used to measure progress towards the Revitalised Place outcome over the long-term include:





**City and town centre vacancy rates** Source: Town Centre Database, Department for Communities **Level of social housing need** Source: Northern Ireland Housing Executive

#### COMMUNITY PLANNING TEAM

Civic Building Downshire Road Banbridge BT32 3JY

+44 (0)28 4066 0644 communityplanning@armaghbanbridgecraigavon.gov.uk

www.armaghbanbridgecraigavon.gov.uk/communityplanning